

Top Security Locks +++ High Quality Products

MA



Another security essentials by | www.suriwong.com.my

REC.



Top Security Locks +++ High Quality Products


About	01
Mach II Plus Brass & Chromium	06
G5 Brass & Chromium	07
SUS 304 Marine Padlock	08
CU Chromium (Heavy Duty)	08
CN Chromium (Heavy Duty)	08
Mach II Plus Master Key	09
Mach II Plus Alike	10
SL 110 Brass (Spring System)	11
MP Series / CL Series / TL Series	12
Accessories	13
Cylindrical Door Knob	15
Alloy Handle Lockset	18
Single & Double Deadbolt	24
Stainless Steel Mortise Lockset	26
Mortise Lockcase	28
Euro Cylinder	29
Bathroom Euro Cylinder	31
Door Clip	31
Stainless Steel Mortise Lock	32
Special Door Lock Case	32
Hinges	33
Door Stopper & Door Closer	34
Stainless Steel Door Bolt	35

Index 36

History of Solex

Solex was founded in the late 70's by a group of Thai entrepreneurs who believed it was possible to design and manufacture quality padlocks comparable to the top international brands. Having first-hand knowledge of the manufacturing processes of some of the world's top padlock brands, the group sought to improve on existing padlock designs. Solex stood out as one of the few Asian brands at the time to invest heavily in technology acquirement and research and development, an aspect that Solex continues to proudly maintains till this day.

Solex took just under a decade to establish its presence in the global market, and to mark the achievement, a new hi-technology manufacturing plant in Bangkhutein was put into operation. This plant boasts among the largest manufacturing capacities within the region. The investments in research and development also saw Solex introducing new padlock ranges that incorporated the latest sophisticated security features and improved materials and craftsmanship. Today, Solex padlocks is sold in over 60 countries, and has become a trusted brand in many markets, helping to protect millions of homes and properties around the world.





COUNTRIES WITH SOLEX SECURITY

The Americas & Europe North America, Canada, Czech Republic, Slovakia, Germany, Poland, Sweden, Italy, Greece, Russia, United Kingdom, Finland, Brazil, Venezuela, Argentina, Ecuador, Chile, Bolivia, Mexico, Costa Rica, Guatemala, Aruba, Panama

Asia & Oceania

China, India, Hong Kong, Singapore, Thailand, Malaysia, Taiwan, Japan, Sri Lanka, Pakistan, Indonesia, Vietnam, Myanmar, Cambodia, Phillippines, Laos PDR, Bangladesh, Australia, New Zealand

Middle East & Africa

United Arab Emirates, Lebanon, Saudi Arabia, Oman, Qatar, Bahrain, Yemen, Iran, Afghanistan, Uganda, Rwanda, Zanzibar, Botswana, Kenya, Mauritius, Zimbabwe, South Africa, Tanzania, Libya, Ethiopa, Ghana



Our Philosophy Is Your Assurance

Solex was founded on the simple philosophy of making a better product. This philosophy has resulted in continual significant investments and emphasis on the design of a padlock from the ground-up. Every single details, from the smallest component to the largest, is studied, refined and tested to create ever better padlocks with industry leading security levels.

With the proliferation of new and unproven brands of padlocks on the market today, consumers might be led to believe that anyone can design and manufacture a quality padlock. That couldn't be further from the truth, with cheap padlocks proving to often jam, are easily cut, or easy to pick. Solex, with its proud tradition on design craftsmanship and security technology, has built up a reputation for reliable, durable and secure padlocks that have proven itself in real-world conditions over and over.





Did you know that even a basic padlock has over 20 precision components?

The combination of state-of-the-art precision computer imaging design, manufacturing expertise and craftsmanship tradition ensures that each component within a Solex padlock works in perfect mechanical harmony with strength and durability.



Quality Control

High precision computerised cutting of raw materials ensures less wastage and consistency among the millions of components produced. Every tenth piece produced is also subject to exhaustive quality standard checks to ensure that Solex padlocks are free from manufacturing inconsistencies or defects.



Worldwide Certification & Recognition

Solex padlocks are backed by worldwide certification and recognition, including the ISO 9001:2008 certification for the manufacture of padlocks, cylindrical locks and locks in the United Kingdom; alongside a host of other certifications and recognition from countries all over the world like Paris, Poland, Singapore, Thailand, Madrid and Tanzania.





Superior Craftsmanship

Computerised precision and quality control mean nothing without the passion of craftsmanship. Solex padlocks are designed by master craftsman that elevate the design and manufacturing of padlocks to an artform. Aesthetics, ease of usage, and the tactile feel are key considerations. For example, the designers at Solex have paid particular emphasis on the 'feel' of the key when turned in the padlock, to ensure that the action can be performed quickly without hesitation or jamming.

Choice of materials are often the key-difference between padlock brands.

Solex padlocks use only the highest grade materials, such as Molybdenum Steel for the shackles, or 100% virgin brass for the padlock bodies. Molybdenum Steel is harder than Boron and hardened steel, which is commonly used in competing padlocks, especially in the basic and mid-range padlocks. Solex makes no such distinction, and even our most basic range of padlocks feature molybdenum steel shackles.





Also used in high-stress aircraft and industrial motor parts, Molybdenum steel is a extremely hard steel that has high anticorrosion resistance and withstand extreme temperature fluctuations.

Extreme Durability Testing

Beyond lab testing and certification, Solex padlocks also undergo extreme real world tests to ensure the its strength and security. A military-grade test was conducted on a Solex padlock body by firing live bullet rounds at it form an M16 rifle. The result was that while the bullets damaged the body, the shackle remained secure and intact.





Padlock Features

Solex padlocks boasts of industry leading features within each of its product range. Look for the following icons for each Solex padlock featured in this catalog to learns of its key features.



Anti-Allen key



Ball Bearing (Stainless Steel SUS304)

Non-Spring

System



83532 68390147 33458001 5432845



Combination



Padlock Body (Stainless Steel SUS304)

Unique

Self-Cleaning

System

Coding Disc

(Stainless Steel

SUS304)

Anti-Cut



Re-Kevable

Cylinder Drum

(Stainless Steel

SUS304)



Virgin Brass

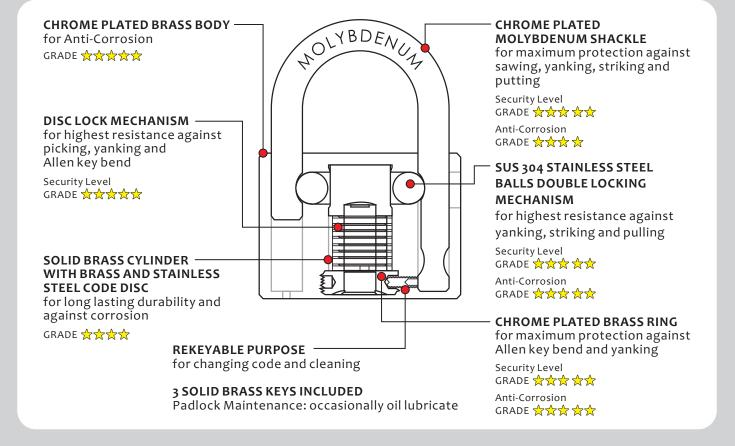
00



Key Retaining System



Molybdenum





MACH I PLUS



MACH I PLUS

MACH IPLUS L

DIMENSION (MM) MACH I PLUS

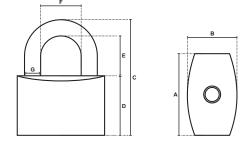
Size	Α	В	С	D	Е	F	G
30	31	21	53	28	20	15	5
35	36	21	58	29	22	18	7
40	41	21	64	31	24	20	8
50	51	21	73	38	25	23	10
60	61	23	93	48	33	28	12
							-MII60

SOLEX-MII35

MACH I PLUS | CR

□ SOLEX-MII50

- · Solid brass body made of virgin brass for optimum durability.
- Chrome-plated Molybdenum steel shackle for protection against sawing, prying and rust.
- Stainless steel 304 ball bearing within double locking mechanism to prevent rust and friction, providing smooth opening operation.
- · Disc lock mechanism for protection against prying and picking.
- More than 1,000,000 code combination.
- Internal Solid brass cylinder and hardened steel ring for optimum durability and security.
- Available in standard and long shackle length.
- 3 keys provided.



MACHIPLUSL (Long Shackle)

Size	Α	В	С	D	E	F	G
40	41	21	83	32	43	20	8
50	51	21	93	38	45	23	10

 Chrome-plated Molybdenum steel shackle for protection against sawing, prying and rust. • Stainless steel 304 ball bearing within double locking mechanism to prevent rust and friction,

MACHI PLUS CR L (Long Shackle)

В

21

21

c

83

93

D

32

38

43

45

20

23

SOLEX-MII40L

SOLEX-MII50L

· Solid Brass with chromium-plated body.





MACH I PLUS CR MACH II PLUS CR L

DIMENSION (MM) MACH IPLUS CR

	Size	Α	В	С	D	E	F	G
	30	31	21	53	28	20	15	5
Γ	35	36	21	58	29	22	18	7
Γ	40	41	21	64	31	24	20	8
	50	51	21	73	38	25	23	10
Г	60	61	23	93	48	33	28	12

SOLEX-MII30CR □ SOLEX-MII35CR □ SOLEX-MII40CR □ SOLEX-MII50CR □ SOLEX-MII60CR



Due to manufacturing and design improvements that may occur, specifications are subject to change without notice. www.suriwong.com.my

Size

40

50

41

51

SOLEX-MII40CRL SOLEX-MII50CRL

06

G

8

10

providing smooth opening operation. • Disc lock mechanism for protection against prying and picking. • Internal - Solid brass cylinder and hardened steel ring for optimum durability and security. • Available in standard and long shackle length. • 3 keys provided.

G-5 G-5

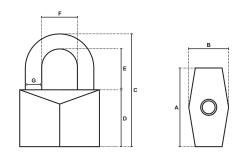
G5

G5



• Solid brass body made of pure virgin brass for optimum durability.

- Chrome-plated Molybdenum steel shackle for protection against sawing, prying and rust.
- Stainless steel 304 ball bearing within double locking mechanism to prevent rust and friction, providing smooth opening operation.
 - Disc lock mechanism for protection against prying and picking.
 - Internal Solid brass cylinder and hardened steel ring for optimum durability and security.
 - Available in standard and long shackle length.
 - 3 keys provided.



DIMENSION (MM)

1	G-5							
	Size	Α	В	С	D	E	F	G
	45	46	21	69	35	25	22	9
	55	56	23	80	40	29	26	11
1								

G5 L

SOLEX-G5-45 □ SOLEX-G5-55

G-51 (LONG SHACKLE)

G-2 L	(LONG S	HACKLI	=)				
Size	Α	В	С	D	E	F	G
45	46	21	89	35	45	22	9
55	56	23	102	40	51	25	11

SOLEX-G5-45L SOLEX-G5-55L



• Solid Brass with chromium-plated body.

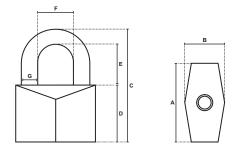
- Chrome-plated Molybdenum steel shackle for protection against sawing, prying and rust. • Stainless steel 304 ball bearing within double locking mechanism to prevent rust and friction,
- providing smooth opening operation. • Disc lock mechanism for protection against prying and picking.
- Internal Solid brass cylinder and hardened steel ring for optimum durability and security. • Available in standard and long shackle length.
- 3 keys provided.





G5 CR





Size	А	В	С	D	E	F	G	Size	Α	В	С	D	E	F	G
45	46	21	69	35	25	22	9	45	46	21	89	35	45	22	9
55	56	23	80	40	29	26	11	55	56	23	102	40	51	25	11
SOL			_												
SOL	×				×	100%	STERI STERI Sus304 Zuries	Mo	83532 68390147 334580014 54328456 4635328 63532					×®	



SUS 304 MARINE



SUS 304

DIMENSION (MM) SUS 304

SOLEX-SS40

Α

41

51

21

21

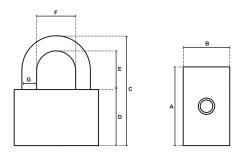
Size

40

50



- Solid stainless steel 304 body.
- Stainless steel 304 shackle for protection against sawing, prying and rust.
- Stainless steel 304 ball bearing within double locking mechanism to prevent rust and friction, providing smooth opening operation.
- Disc lock mechanism for protection against prying and picking.
- Internal Solid stainless steel cylinder, hardened stainless steel 304 threaded ring and stainless steel 304 coding disc.
- Available in standard and long shackle length.
- 3 keys provided.



SUS 304 L (LONG SHACKLE)

Size	Α	В	С	D	E	F	G
40	41	21	82	32	43	20	8
50	51	21	93	38	45	23	10

□ SOLEX-SS40L □ SOLEX-SS50L



С

62

72

SOLEX-SS50

D

32

38

23

24

20

23

Ball Bearing (Stainless Steel SUS304)

G

8

10

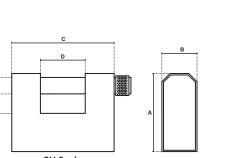






CU Series / CN Series



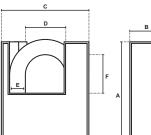


CU Series DIMENSION (MM) CU Series

E F

CO Series	•					
Size	Α	В	С	D	E	F
CU 62/75	62	28	75	27	11	12
CU 67/84	67	29	84	36.6	12.7	16.7
	CU62/7	5	□ so	LEX-CL	J67/84	

STAM.555 SOLGA HOM SECURITY CN 62/78



• Hardened steel shackle for protection against sawing, prying and rust.

· Hardened steel chromium-

plated body.

- Disc lock mechanism for protection against prying and picking.
- Internal Solid brass cylinder and hardened steel ring for optimum durability and security.
- 3 keys provided.

CN Series

CN Series


Size	Α	В	С	D	E	F
CN 62/78	78	25	62	26	11	28
	CNG2/	70				

□ SOLEX-CN62/78





Master Key System



MACH IPLUS CR, Master Key

The Mach II Plus Master Key System consists of a series of padlocks which can be opened by its own unique key, and a single master key which can open all the padlocks. Padlocks within the series can be custom made into various sizes to fit various applications.

Master Key Ordering Information

SOLEX-MII-MK403CR - 40mm (3:1)	
SOLEX-MII-MK404CR - 40mm (4:1)	
SOLEX-MII-MK405CR - 40mm (5:1)	
SOLEX-MII-MK406CR - 40mm (6:1)	
SOLEX-MII-MK4010CR - 40mm (10:1)	

SOLEX-MII-MK503CR - 50mm (3:1)
SOLEX-MII-MK504CR - 50mm (4:1)
SOLEX-MII-MK505CR - 50mm (5:1)
SOLEX-MII-MK506CR - 50mm (6:1)
SOLEX-MII-MK5010CR - 50mm (10:1)

Packing Type



PVC Blister Pack





Key-Alike System



Key-Alike System

The Mach II Plus Key-Alike system consists of an entire series of padlocks that can be opened by a single key, thus no master key is required. This convenience is preferred in applications where one key can open a series of locks, such as in electrical supply boxes, shared public utilities with access granted to multiple individuals.

MACH II CR Key-Alike

Ordering Information
SOLEX-MII-KA403CR - 40mm (3:1)
SOLEX-MII-KA404CR - 40mm (4:1)
SOLEX-MII-KA405CR - 40mm (5:1)
SOLEX-MII-KA406CR - 40mm (6:1)
SOLEX-MII-KA4010CR - 40mm (10:1)
SOLEY MIL KAEO2CB E0mm (2:1)

SOLEX-MII-KA503CR - 50mm (3:1)	
SOLEX-MII-KA504CR - 50mm (4:1)	
SOLEX-MII-KA505CR - 50mm (5:1)	
SOLEX-MII-KA506CR - 50mm (6:1)	
SOLEX-MII-KA5010CR - 50mm (10:1	L)

G5 CR Key-Alike Ordering Information

SOLEX-G5-KA452CR - 45mm (2:1) SOLEX-G5-KA453CR - 45mm (3:1) SOLEX-G5-KA454CR - 45mm (4:1) SOLEX-G5-KA455CR - 45mm (5:1)

SOLEX-G5-KA552CR - 55mm (2:1) SOLEX-G5-KA553CR - 55mm (3:1) SOLEX-G5-KA554CR - 55mm (4:1) SOLEX-G5-KA555CR - 55mm (5:1)

SUS 304 Key-Alike Ordering Information SOLEX-KA502SS - 50mm (2:1)

SOLEX-KA503SS - 50mm (2:1) SOLEX-KA503SS - 50mm (3:1) SOLEX-KA504SS - 50mm (4:1) SOLEX-KA505SS - 50mm (5:1)





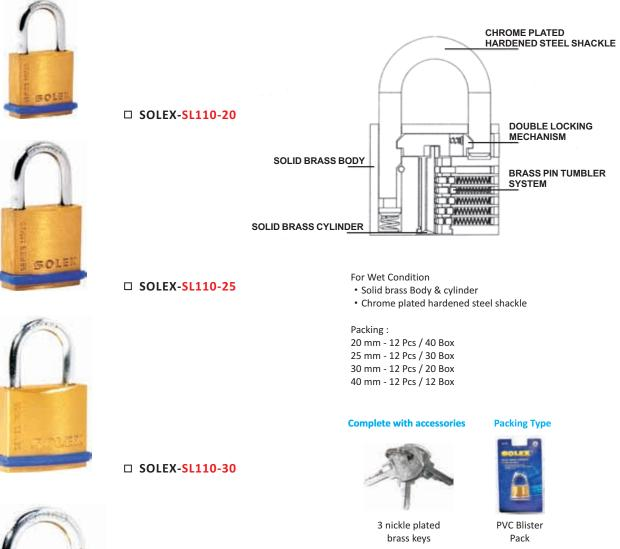
PVC Blister Pack





Solid Brass Padlock (Spring System)

SL 110 Series



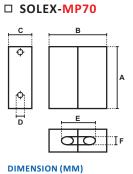


□ SOLEX-SL110-40



MP/CL/TL





MP70

D

10

D

78

18

- Double locking by boot and padlock.
- Top Security padlock with disc lock mechanism.
- More than 1,000,000 key combinations.
- Made of hardened steel.

66

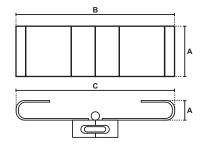
- Anti-picking, anti-yanking, anti-sawing.
- Ideal for warehouses, factories.





MP70

MP Model



Α

135

В

134

60

Α

122.5

В

114

C

44.5

CL (Container Lock)

- Double locking by boot and padlock.
- Top Security padlock with disc lock mechanism.
- More than 1,000,000 key combinations.Made of hardened steel.
- Anti-picking, anti-yanking, anti-sawing.
- Ideal for warehouses, factories.

F 52.5





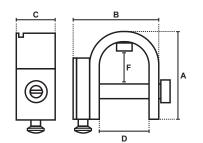
□ SOLEX-CL

DIMENSION (MM)

Model

ΤL

ΤL

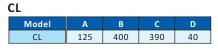


TL (Treller Lock)

22

- Heavy duty lock.
- Hardened steel shackle.
- More than 1,000,000 key combinations.
- Springless disc lock mechanism.
- Ideal for trailers and large diameter locking applications.

DIMENSION (MM)





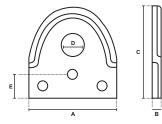


Accesories

Padlock Bar 69 U-Hardened





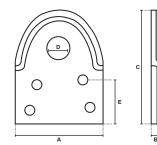


□ SOLEX-BAR69

Padlock Bar 88 U-Hardened







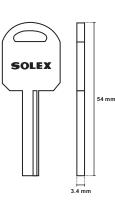
□ SOLEX-BAR88

DIMENSION (MM) Padlock Bar

Size	Α	В	С	D	E
69	63	5 x 2	69	18	18
88	63	6 x 2	88	18	34

Key Blanks


















LOGKSGI

Cylindrical Door Knob

500 Series

SOLEX ///

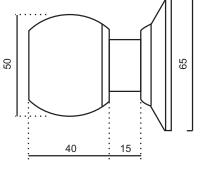


Cylindrical Door Knob

500 Series



□ SOLEX-500AC



□ SOLEX-500AB

Complete with accessories





Box Pack

Packing Type :

Specifications:

- Heavy duty steel chasis construction . .
- Brass pin tumbler security. .
- Deadlocking latchbolt . •
- Backset : 60mm. (2 3/8")
- Door thickness : 25mm. 45mm. (1" 1 3/4")
- Packing : 24 sets / Ctn





□ SOLEX-6200AC

Complete with accessories

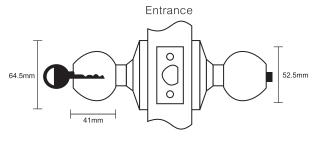
Packing Type :



9500 Series



Finish : AC **PVC Blister Pack**



ENTRANCE

Inside - Push button Outside - Key Pushing button to lock outside knob until unlocked by key or by turning inside knob .

Specifications:

50

- Heavy duty steel chasis construction .
- Brass pin tumbler security.
- Deadlocking latchbolt .
- Backset : 60mm. (2 3/8") •
- Door thickness : 25mm. 45mm. (1" 1 3/4")
- Packing : 24 sets / Ctn



□ SOLEX-9500SS

Finish : SS



□ SOLEX-9500AB



□ SOLEX-9500AC



PVC Blister Pack



- Heavy duty steel chasis construction .
- Brass pin tumbler security. •

40

- Deadlocking latchbolt .
- Backset : 60mm. (2 3/8") • •
- Door thickness : 25mm. 45mm. (1 1/8" 1 3/4") •

12

75

Packing : 24 sets / Ctn

SOLEX ///

3 nickle plated

brass keys

Complete with accessories

Cylindrical Door Knob

9100 Series	Image: Sole x-9100SS Image: Sole x-9100SS	
Complete with accessories 3 nickle plated brass keys	Packing Type : inish : AC PVC Blister Pack	 Specifications: Heavy duty steel chasis construction . Brass pin tumbler security. Deadlocking latchbolt . Backset : 60mm. (2 3/8") Door thickness : 25mm 45mm. (1 1/8" - 1 3/4") Packing : 24 sets / Ctn
9220 Series	Solex-9 X-9220SS	
Complete with accessories	Packing Type : inish : SS PVC Blister Pack	 Specifications: Heavy duty steel chasis construction . Brass pin tumbler security. Deadlocking latchbolt . Backset : 60mm. (2 3/8") Door thickness : 25mm 45mm. (1 1/8" - 1 3/4") Packing : 24 sets / Ctn
9850 Series	Image: Sole sole sole sole sole sole sole sole s	
Complete with accessories	Packing Type :	Specifications:
A	Finish : AC PVC Blister Pack	 Heavy duty steel chasis construction . Brass pin tumbler security. Deadlocking latchbolt . Backset : 60mm. (2 3/8") Door thickness : 25mm 45mm. (1 1/8" - 1 3/4") Packing : 24 sets / Ctn
SOLEX.	Due to manufacturing and design improvement	www.suriwong.com.my

700 Series









□ SOLEX-700AB





□ SOLEX-700AC

Sepecification

- SOLEX Security 5 Brass pin tumbler cylinder.
- 1" inch projection solid brass deadbolt with
- hardened steel rolling insert to prevent sawing.

□ SOLEX-700SS

- Interior operation by thumbturn and free acting handle or knob.
- Protection coating for corrosion resistance on exterior applications.
 Universal latchbolt and deadbolt units allow for installation with

Latch

- either 2 3/8" or 2 3/4" backset.Install in either right or left hand swinging door
- Fit door 1 1/4" to 1 3/4" thick
- Packing: 10 Sets / Ctn

Complete with accessories



1" inch projection solid brass deadbolt with hardened steel rolling insert

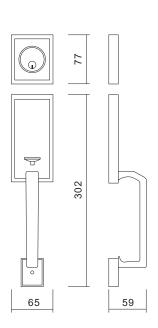




3 nickle plated brass keys



Window idisplay box



3862 Series











□ SOLEX-3862SS

□ SOLEX-3862AB

□ SOLEX-3862AC

217 mm

Sepecification

- 5 Brass pin tumbler cylinder.
- Protection coating for corrosion resistance.
- Latch bolt and deadbolt units : Installation 2 3/8" or 2 3/4" backset.
- Swing Door : Right / left hand
- Door Thick: 1 1/4" 1 3/4"
- Packing: 10 Sets / Ctn

Complete with accessories



1" inch projection solid brass deadbolt with hardened steel rolling insert

SOLEX ///

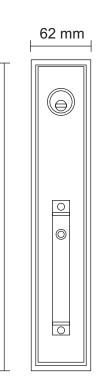


Latch

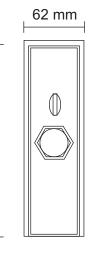
3 nickle plated brass keys



Window display box



380 mm



6950 Series



□ SOLEX-6950SS







□ SOLEX-6950AB

□ SOLEX-6950AC

□ SOLEX-6950PB

Sepecification

- 5 Brass pin tumbler cylinder.
- Protection coating for corrosion resistance.
- Latch bolt and deadbolt units : Installation 2 3/8" or 2 3/4" backset.
- Swing Door : Right / left hand
- Door Thick: 1 1/4" 1 3/4"
- Packing: 10 Sets / Ctn

Complete with accessories



1" inch projection solid brass deadbolt with hardened steel rolling insert



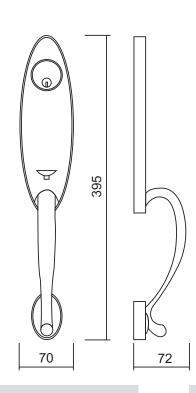
Latch

3 nickle plated

brass keys



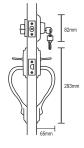
Window display box





6810 Series





□ SOLEX-6810SS

Complete with accessories





Latch

3 nickle plated

brass keys



Window idisplay

box

1" inch projection solid brass deadbolt with hardened steel rolling insert

6840 Series



Complete with accessories



hardened steel rolling insert

SOLEX ///

1" inch projection solid Latch brass deadbolt with



3 nickle plated Window idisplay brass keys box

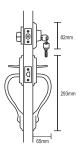


□ SOLEX-6810AC

Sepecification

- SOLEX Security 5 Brass pin tumbler cylinder.
- 1" inch projection solid brass deadbolt with hardened steel rolling insert to prevent sawing.
- Interior operation by thumbturn and free acting handle or knob. •
- Protection coating for corrosion resistance on exterior applications.
- . Universal latchbolt and deadbolt units allow for installation with either 2 3/8" or 2 3/4" backset.
- Install in either right or left hand swinging door •
- Fit door 1 1/4" to 1 3/4" thick
- Packing: 10 Sets / Ctn






□ SOLEX-6840AC

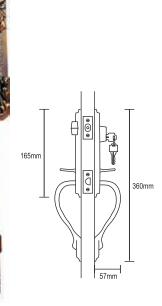
Sepecification

- SOLEX Security 5 Brass pin tumbler cylinder.
- 1" inch projection solid brass deadbolt with hardened steel rolling insert to prevent sawing.
- Interior operation by thumbturn and free acting handle or knob. .
- Protection coating for corrosion resistance on exterior applications. Universal latchbolt and deadbolt units allow for installation with •
- either 2 3/8" or 2 3/4" backset.
- Install in either right or left hand swinging door
- Fit door 1 1/4" to 1 3/4" thick
- ٠ Packing: 10 Sets / Ctn

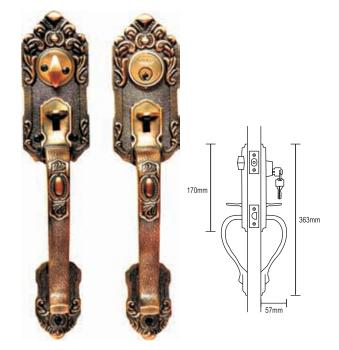


□ SOLEX-6740TC/AC

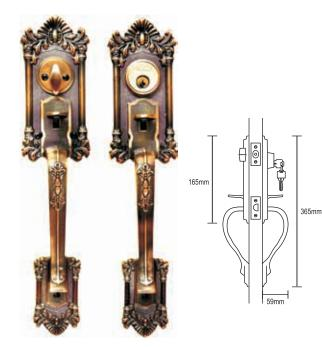




□ SOLEX-6750TC/AC



□ SOLEX-6780TC/AC



Sepecification

- 5 Brass pin tumbler cylinder.
- Protection coating for corrosion resistance.
- Latch bolt and deadbolt units : Installation 2 3/8" or 2 3/4" backset.
- Swing Door : Right / left hand
- Door Thick: 1 1/4" 1 3/4"
- Packing: 10 Sets / Ctn

Complete with accessories



1" inch projection solid brass deadbolt with hardened steel rolling insert



Latch



3 nickle plated brass keys



Window display box



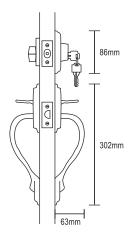
□ SOLEX-6650AC







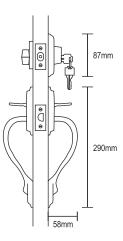






□ SOLEX-6760AC



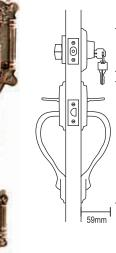


□ SOLEX-6680AC









mm88

297mm

Sepecification

- 5 Brass pin tumbler cylinder.
- Protection coating for corrosion resistance.
- . Latch bolt and deadbolt units : Installation 2 3/8" or 2 3/4" backset.
- Swing Door : Right / left hand
- Door Thick: 1 1/4" - 1 3/4"
- Packing: 10 Sets / Ctn

Complete with accessories



1" inch projection solid brass deadbolt with hardened steel rolling insert



Latch




3 nickle plated brass keys



Window display box



Single Deadbolt



Ó 70mr 48mm Ĥ 27.5mm 1mm

- 1" projection solid brass dead bolt with hardened steel roll insert to prevent sawing.
- Replaces most existing locks with only a screwdriver.
- Instructions enclosed.
- Easy to install in wooden and steel doors.
- Backset size 2 3/8" or 2 3/4"
- Packing: 24 sets / ctn.

Complete with accessories

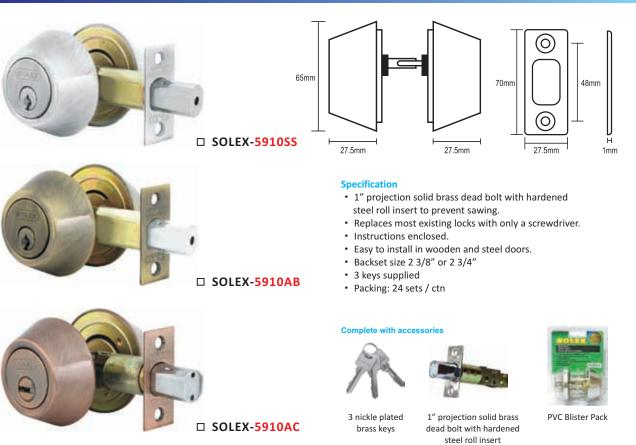






1" projection solid brass dead bolt with hardened steel roll insert





SOLEX ///

Due to manufacturing and design improvements that may occur, specifications are subject to change without notice. www.suriwong.com.my

24

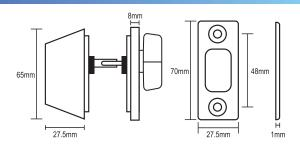
Single Deadbolt (With Computer Key)



□ SOLEX-5900ESS



□ SOLEX-5900EAC



Specification

- 1" projection solid brass dead bolt with hardened steel roll insert to prevent sawing.
- Replaces most existing locks with only a screwdriver.
- Instructions enclosed.
- Easy to install in wooden and steel doors.
- Backset size 2 3/8" or 2 3/4"
- 3 keys supplied
- Packing: 24 sets / ctn.

Complete with accessories







5 nickle plated brass computer keys

1" projection solid brass dead bolt with hardened steel roll insert

PVC Blister Pack

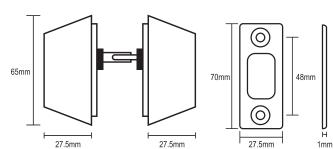
Double Deadbolt (With Computer Key)



□ SOLEX-5910ESS



□ SOLEX-5910EAC



Specification

- 1" projection solid brass dead bolt with hardened steel roll insert to prevent sawing.
- Replaces most existing locks with only a screwdriver.
- Instructions enclosed.
- Easy to install in wooden and steel doors.
- Backset size 2 3/8" or 2 3/4"
- 3 keys supplied
- Packing: 24 sets / ctn

Complete with accessories







PVC Blister Pack

5 nickle plated brass computer keys

1" projection solid brass dead bolt with hardened steel roll insert

Stainless Steel Mortise Lockset

□ SOLEX-5085101SS



□ SOLEX-5085104SS

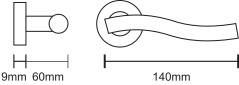


□ SOLEX-5085107SS

□ SOLEX-5085102SS







□ SOLEX-5085103SS



142mm

9mm 68mm

Material : SUS 304 Stainless Steel Finish: Hairline Polished

Specification

- Anti-rust and anti-tarnish
- Stainless steel front plated lockcase size 50mm x 85mm.
- Stainless steel lever set with 2 stainless steel escutcheons.
- Solid brass cylinder for security system.
- Heavy duty all steel chassis construction of lockcase.
- Decorative, elegance & durable with maximum security.
- Fit any door.
- Installation enclosed.
- Packing: 8 Sets / Ctn

Packing enter



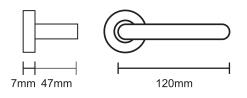
PVC Blicster Pack



Stainless Steel Mortise Lockset

□ SOLEX-5085H2SS





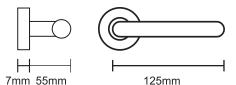
□ SOLEX-5085109SS

□ SOLEX-5085115SS



□ SOLEX-5085H3SS

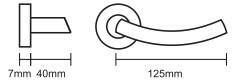




9mm 65mm 141mm

□ SOLEX-5085S2SS





Material : SUS 304 Stainless Steel Finish: Hairline Polished

Specification

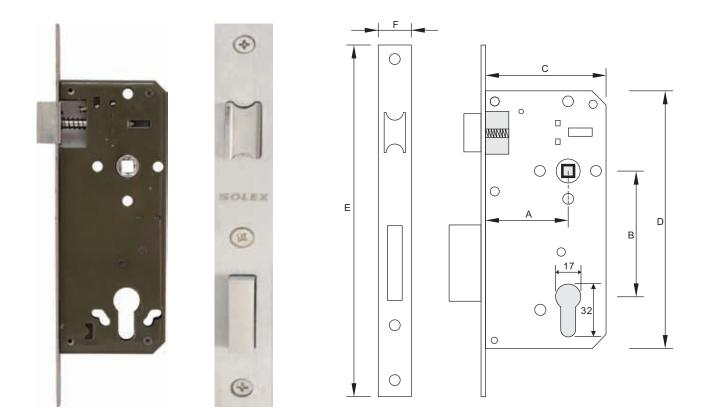
- Anti-rust and anti-tarnish
- Stainless steel front plated lockcase size 50mm x 85mm.
- Stainless steel lever set with 2 stainless steel escutcheons.
- Solid brass cylinder for security system.
- Heavy duty all steel chassis construction of lockcase.
- Decorative, elegance & durable with maximum security.
- Fit any door.
- Installation enclosed.
- Packing: 8 Sets / Ctn

Packing source





Mortise Lockcase



Specification

- For wood door and steel door.
- Use with Solex cylinder T60, T70, D60, T70, TE60, TE70, DE60, DE70
- 2 step deadbolt type (turn 2 times for open).
- Switchable latch (left or right hand door).
- PVC blister pack.



Stainless steel

striker plate

Complete with accessories

Complete with stainless steel screws

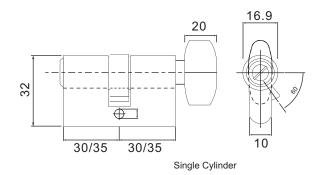
Model	A Backset	B Distance	C Lock case width	D Lock case height	E Forend Iength	F Forend lenght
SOLEX-4585SS	45 mm	85 mm	72 mm	172 mm	240 mm	22 mm
SOLEX-5085SS	50 mm	85 mm	77 mm	172 mm	240 mm	22 mm
SOLEX-6085SS	60 mm	85 mm	82 mm	173 mm	235 mm	22 mm



Euro Cylinder

Single Cylinder (Stainless Steel)

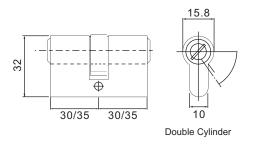




□ SOLEX-T60SS □ SOLEX-T70SS

Double Cylinder (Stainless Steel)

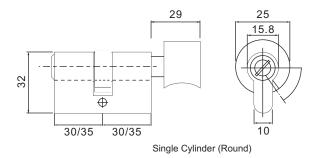




SOLEX-D60SSSOLEX-D70SS

Single Cylinder - Round (Stainless Steel)





□ SOLEX-060SS □ SOLEX-070SS

Specification

- Replaces most existing locks with only a screwdriver.
- · Instructions enclosed.
- Easy to install in wooden and steel doors.
- 3 keys supplied.
- Packing: 24 sets / ctn.

Complete with accessories



3 nickle plated brass keys



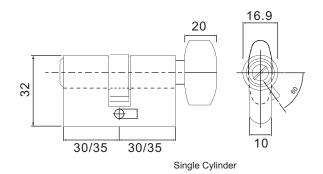
Box Pack



Euro Cylinder (With Computer Key)

Single Cylinder (Stainless Steel)

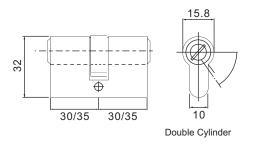




□ SOLEX-TE60SS □ SOLEX-TE70SS

Double Cylinder (Stainless Steel)

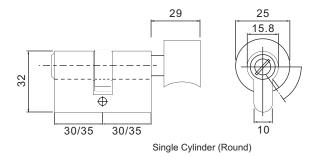




□ SOLEX-DE60SS □ SOLEX-DE70SS

Single Cylinder - Round (Stainless Steel)





□ SOLEX-OE60SS □ SOLEX-OE70SS

Specification

- Replaces most existing locks with only a screwdriver.
- · Instructions enclosed.
- Easy to install in wooden and steel doors.
- 5 computer keys supplied.
- Packing: 24 sets / ctn.

Complete with accessories



5 nickle plated brass computer keys

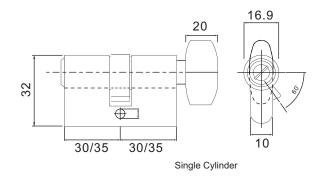
Box Pack



Bathroom Euro Cylinder

Bathroom Cylinder (Stainless Steel)





□ SOLEX-T60/BKSS

Specification

- Replaces most existing locks with only a screwdriver.
- · Instructions enclosed.
- Easy to install in wooden and steel doors.
- Packing: 24 sets / ctn.





Box Pack

Door Clip



Specification

• High quality.

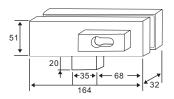
• Packing: Box pack.

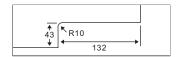
• SUS 304 stainless steel case.

• Doesn't come with cylinder.



(You can choose the size & type of cylinder separately)





Complete with accessories



Box Pack



Stainless Steel Mortise Lock

□ SOLEX-425SS



Complete with accessories

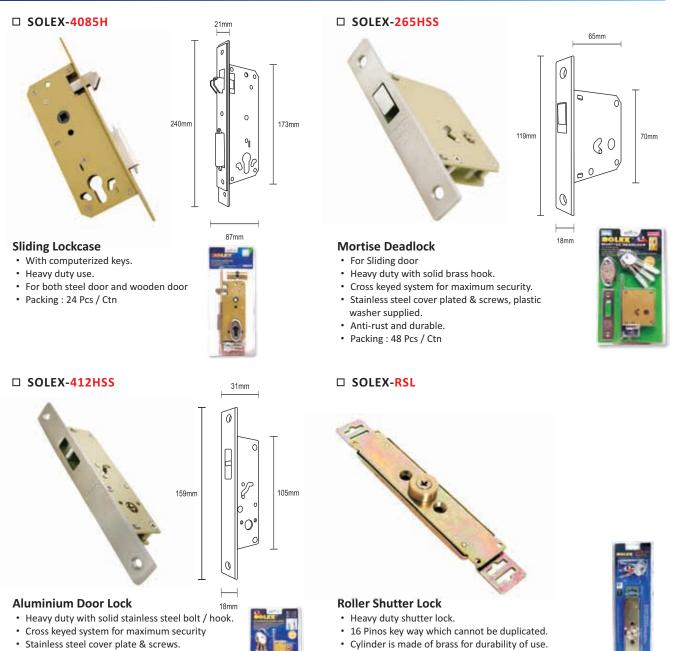




PVC Blister Pack

- · Anti-rust with maximum security
- Material : Stainless Steel
- Packing : 12 Sets / Ctn

Special Lock Case



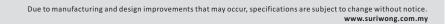
- Packing : 48 Pcs / Ctn
 - ng : 48 Pcs / Ctn



SOLEX.

• Plastic washer, supplied.

Anti-rust and durable.Packing : 48 Pcs / Ctn

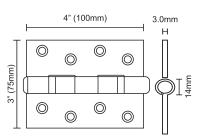


Hinges

Stainless Steel Hinges with Ball Bearing

□ SOLEX-4330SB(B)



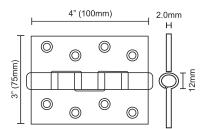


Size : 4" x 3" x 3 mm (t)

- Comes with stainless steel screws
- Material : Stainless Steel
- Finish : Hairline Polished
- Packing : 50 Pairs/Ctn

□ SOLEX-4321SB





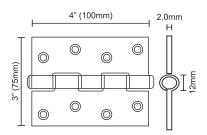
Size : 4" x 3" x 2 mm (t)

- · Comes with stainless steel screws
- Material : Stainless Steel
- Finish : Hairline Polished
- Packing : 50 Pairs/Ctn

Stainless Steel Hinges with Washer

□ SOLEX-4320SS(B)



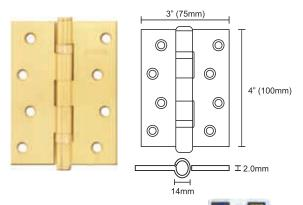


Size : 4" x 3" x 2 mm (t)

- · Comes with stainless steel screws
- Material : Stainless Steel
- Finish : Hairline Polished
- Packing : 50 Pairs/Ctn

Solid Brass Hinges with Ball Bearing

□ SOLEX-4320PBB



Size : 4" x 3" x 2.0 mm (t)

- Comes with stainless steel screws
- Material : Brass
- Finish : Polished Brass
- Packing : 48 Pairs/Ctn



Solid Brass Hinges with Washer

□ SOLEX-4425PBB





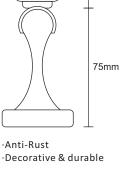
20mm

Door Stopper & Door Closer

Stainless Steel Door Stopper



- Material : Stainless
- Finish : Hairline Polished
- Packing : 48 pcs / Ctn

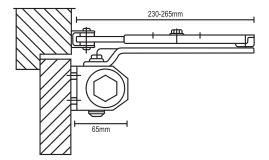




Door Closer



Model: 86



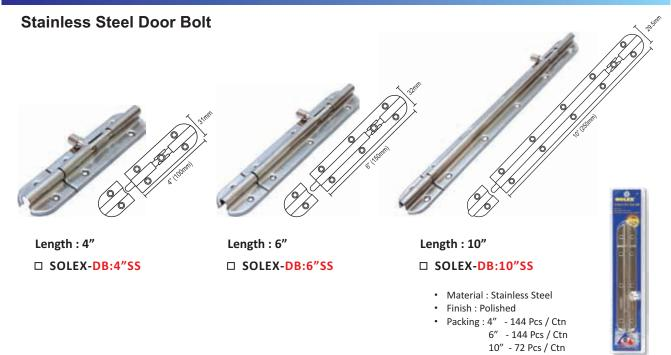
□ SOLEX-86

- Suitable for small & medium doors. (Weight not exceed 60kg)
- Slimmer than ever.
- Higher performance.
- Packing : 24 pcs / Bdl





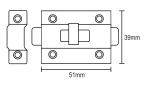
Stainless Steel Door Bolt



Stainless Steel Square Door Bolt

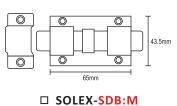


Model : S



□ SOLEX-SDB:S







Model : L



- Finish : Polished
- Packing : 120 Pcs / Ctn



Stainless Steel Square Door Bolt with Indicator (OC)



Latch View

SOLEX ///

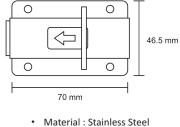
□ SOLEX-SDB:OC



Indicator View



Back Plate





- Finish : Polished
- Packing : 48 Pcs / Ctn



Index

Item Code	Description	Page No.	Item Code	Description	Page No.
SOLEX-265HSS	SOLEX MORTISE LOCK NO:265HSS	32	SOLEX-DE60SS	SOLEX EURO CYLINDER DOUBLE/COMPUTER KEYS	30
SOLEX-3862AB	SOLEX ALLOY HANDLE LOCKSET NO:3862AB	19	SOLEX-DE70SS	SOLEX EURO CYLINDER DOUBLE/COMPUTER KEYS	30
SOLEX-3862AC	SOLEX ALLOY HANDLE LOCKSET NO:3862AC	19	SOLEX-DSH:SS	SOLEX DOOR STOPPER HANGER:SS	34
SOLEX-3862SS	SOLEX ALLOY HANDLE LOCKSET NO:3862SS	19	SOLEX-DSM	SOLEX DOOR STOPPER MAGNETIC	34
SOLEX-4085H SOLEX-412HSS	SOLEX DOOR LOCK NO:4085H SOLEX ALUMINIUM DOOR LOCK	32 32	SOLEX-G5-45 SOLEX-G5-45CR	SOLEX PADLOCK - G5 - BRASS SOLEX PADLOCK - G5 - CHROMIUM	7 7
SOLEX-425SS	SOLEX ALOMINION DOOR LOCK	32	SOLEX-G5-45CRL	SOLEX PADLOCK - G5 - CHROMIUM/LONG SHACKLE	7
SOLEX-4320PBB	SOLEX BRASS HINGES NO:4320PBB	33	SOLEX-G5-45L	SOLEX PADLOCK - G5 - LONG SHACKLE	, 7
SOLEX-4320SS(B)	SOLEX STAINLESS STEEL HINGES NO:4320SS	33	SOLEX-G5-55	SOLEX PADLOCK - G5 - BRASS	7
SOLEX-4321SB	SOLEX STAINLESS STEEL HINGES NO:4321SB	33	SOLEX-G5-55CR	SOLEX PADLOCK - G5 - CHROMIUM	7
SOLEX-4330SB(B)	SOLEX STAINLESS STEEL HINGES NO:4330SB	33	SOLEX-G5-55CRL	SOLEX PADLOCK - G5 - CHROMIUM/LONG SHACKLE	7
SOLEX-4425PBB	SOLEX BRASS HINGES NO:4425PBB	33	SOLEX-G5-55L	SOLEX PADLOCK - G5 - LONG SHACKLE	7
SOLEX-4585SS SOLEX-500AB	SOLEX MORTISE LOCKCASE SOLEX CYLINDRICAL KNOB NO:500AB	28 16	SOLEX-G5-KA452CR SOLEX-G5-KA453CR	SOLEX PADLOCK - G5 - KEY-ALIKE SOLEX PADLOCK - G5 - KEY-ALIKE	10 10
SOLEX-SOUAD	SOLEX CYLINDRICAL KNOB NO:500AD	16	SOLEX-G5-KA453CR	SOLEX PADLOCK - G5 - KEY-ALIKE	10
SOLEX-500SS	SOLEX CYLINDRICAL KNOB NO:500SS	15	SOLEX-G5-KA455CR	SOLEX PADLOCK - G5 - KEY-ALIKE	10
SOLEX-500SS(B)	SOLEX CYLINDRICAL KNOB NO:500SS	15	SOLEX-G5-KA552CR	SOLEX PADLOCK - G5 - KEY-ALIKE	10
SOLEX-500SSBK(B)	SOLEX CYLINDRICAL KNOB NO:500SSBK	15	SOLEX-G5-KA553CR	SOLEX PADLOCK - G5 - KEY-ALIKE	10
SOLEX-500SSP(B)	SOLEX CYLINDRICAL KNOB NO:500SSP	15	SOLEX-G5-KA554CR	SOLEX PADLOCK - G5 - KEY-ALIKE	10
SOLEX-5085SS	SOLEX MORTISE LOCKCASE	28	SOLEX-G5-KA555CR	SOLEX PADLOCK - G5 - KEY-ALIKE	10
SOLEX-5085101SS SOLEX-5085102SS	SOLEX MORTISE LOCKSET NO:5085101SS SOLEX MORTISE LOCKSET NO:5085102SS	26 26	SOLEX-KA502SS SOLEX-KA503SS	SOLEX SUS 304 MARINE PADLOCK - KEY-ALIKE SOLEX SUS 304 MARINE PADLOCK - KEY-ALIKE	10 10
SOLEX-508510255	SOLEX MORTISE LOCKSET NO:508510233	26	SOLEX-KA50333	SOLEX SUS 304 MARINE PADLOCK - KEY-ALIKE	10
SOLEX-5085104SS	SOLEX MORTISE LOCKSET NO:5085104SS	26	SOLEX-KA505SS	SOLEX SUS 304 MARINE PADLOCK - KEY-ALIKE	10
SOLEX-5085107SS	SOLEX MORTISE LOCKSET NO:5085107SS	26	SOLEX-MII30	SOLEX PADLOCK - MACH II - BRASS	6
SOLEX-5085109SS	SOLEX MORTISE LOCKSET NO:5085109SS	27	SOLEX-MII30CR	SOLEX PADLOCK - MACH II - CHROMIUM	6
SOLEX-5085115SS	SOLEX MORTISE LOCKSET NO:5085115SS	27	SOLEX-MII35	SOLEX PADLOCK - MACH II - BRASS	6
SOLEX-5085H2SS	SOLEX MORTISE LOCKSET NO:5085H2SS	27	SOLEX-MII35CR	SOLEX PADLOCK - MACH II - CHROMIUM	6
SOLEX-5085H3SS SOLEX-5085S2SS	SOLEX MORTISE LOCKSET NO:5085H3SS SOLEX MORTISE LOCKSET NO:5085S2SS	27 27	SOLEX-MII40 SOLEX-MII40CR	SOLEX PADLOCK - MACH II - BRASS SOLEX PADLOCK - MACH II - CHROMIUM	6 6
SOLEX-50053233	SOLEX MORTISE LOCKSET NO:50855255 SOLEX SINGLE DEADBOLT NO:5900AB	27	SOLEX-MII40CRL	SOLEX PADLOCK - MACH II - CHROMIUM/LONG SHACKLE	6
SOLEX-5900AC	SOLEX SINGLE DEADBOLT NO:5900AC	24	SOLEX-MII40L	SOLEX PADLOCK - MACH II - LONG SHACKLE	6
SOLEX-5900EAC	SOLEX SINGLE DEADBOLT NO:5900EAC	25	SOLEX-MII50	SOLEX PADLOCK - MACH II - BRASS	6
SOLEX-5900ESS	SOLEX SINGLE DEADBOLT NO:5900ESS	25	SOLEX-MII50CR	SOLEX PADLOCK - MACH II - CHROMIUM	6
SOLEX-5900SS	SOLEX SINGLE DEADBOLT NO:5900SS	24	SOLEX-MII50CRL	SOLEX PADLOCK - MACH II - CHROMIUM/LONG SHACKLE	6
SOLEX-5910AB	SOLEX DOUBLE DEADBOLT NO:5910AB	24	SOLEX-MII50L	SOLEX PADLOCK - MACH II - LONG SHACKLE	6
SOLEX-5910AC SOLEX-5910EAC	SOLEX DOUBLE DEADBOLT NO:5910AC SOLEX DOUBLE DEADBOLT NO:5910EAC	24 25	SOLEX-MII60 SOLEX-MII60CR	SOLEX PADLOCK - MACH II - BRASS SOLEX PADLOCK - MACH II - CHROMIUM	6 6
SOLEX-5910EAC	SOLEX DOUBLE DEADBOLT NO:5910EAC	25	SOLEX-MII-KA4010CR	SOLEX PADLOCK - MACH II - CHROMION SOLEX PADLOCK - MACH II - KEY-ALIKE	10
SOLEX-5910255	SOLEX DOUBLE DEADBOLT NO:591055	24	SOLEX-MII-KA403CR	SOLEX PADLOCK - MACHII - KEY-ALIKE	10
SOLEX-6085SS	SOLEX MORTISE LOCKCASE	28	SOLEX-MII-KA404CR	SOLEX PADLOCK - MACH II - KEY-ALIKE	10
SOLEX-6200AC	SOLEX CYLINDRICAL KNOB NO:6200AC	16	SOLEX-MII-KA405CR	SOLEX PADLOCK - MACH II - KEY-ALIKE	10
SOLEX-6650AC	SOLEX ALLOY HANDLE LOCKSET NO:6650AC	23	SOLEX-MII-KA406CR	SOLEX PADLOCK - MACH II - KEY-ALIKE	10
SOLEX-6680AC	SOLEX ALLOY HANDLE LOCKSET NO:6680AC	23	SOLEX-MII-KA5010CR	SOLEX PADLOCK - MACH II - KEY-ALIKE	10
SOLEX-6740TC/AC SOLEX-6750TC/AC	SOLEX ALLOY HANDLE LOCKSET NO:6740TC/AC SOLEX ALLOY HANDLE LOCKSET NO:6750TC/AC	22 22	SOLEX-MII-KA503CR SOLEX-MII-KA504CR	SOLEX PADLOCK - MACH II - KEY-ALIKE SOLEX PADLOCK - MACH II - KEY-ALIKE	10 10
SOLEX-6760AC	SOLEX ALLOY HANDLE LOCKSET NO:6760AC	23	SOLEX-MII-KA505CR	SOLEX PADLOCK - MACH II - KEY-ALIKE	10
SOLEX-6780TC/AC	SOLEX ALLOY HANDLE LOCKSET NO:6780TC/AC	22	SOLEX-MII-KA506CR	SOLEX PADLOCK - MACH II - KEY-ALIKE	10
SOLEX-6810AC	SOLEX ALLOY HANDLE LOCKSET NO:6810AC	21	SOLEX-MII-MK4010CR	SOLEX PADLOCK - MACH II - MASTER KEY	9
SOLEX-6810SS	SOLEXALLOY HANDLE LOCKSET NO:6810SS	21	SOLEX-MII-MK403CR	SOLEX PADLOCK - MACH II - MASTER KEY	9
SOLEX-6840AC	SOLEX ALLOY HANDLE LOCKSET NO:6840AC	21	SOLEX-MII-MK404CR	SOLEX PADLOCK - MACH II - MASTER KEY	9
SOLEX-6840SS	SOLEX ALLOY HANDLE LOCKSET NO:6840SS	21	SOLEX-MII-MK405CR	SOLEX PADLOCK - MACH II - MASTER KEY	9
SOLEX-6950AB SOLEX-6950AC	SOLEX SOLID FORGED BRASS HANDLE LOCKSET SOLEX SOLID FORGED BRASS HANDLE LOCKSET	20 20	SOLEX-MII-MK406CR SOLEX-MII-MK5010CR	SOLEX PADLOCK - MACH II - MASTER KEY SOLEX PADLOCK - MACH II - MASTER KEY	9
SOLEX-6950PB	SOLEX SOLED FORGED BRASS HANDLE LOCKSET	20	SOLEX-MII-MK503CR	SOLEX PADLOCK - MACH II - MASTER KEY	9
SOLEX-6950SS	SOLEX SOLID FORGED BRASS HANDLE LOCKSET	20	SOLEX-MII-MK504CR	SOLEX PADLOCK - MACH II - MASTER KEY	9
SOLEX-700AB	SOLEX ALLOY HANDLE LOCKSET NO:700AB	18	SOLEX-MII-MK505CR	SOLEX PADLOCK - MACH II - MASTER KEY	9
SOLEX-700AC	SOLEX ALLOY HANDLE LOCKSET NO:700AC	18	SOLEX-MII-MK506CR	SOLEX PADLOCK - MACH II - MASTER KEY	9
SOLEX-700SS	SOLEX ALLOY HANDLE LOCKSET NO:700SS	18	SOLEX-MP70	SOLEX WAREHOUSE LOCK	12
SOLEX-86 SOLEX-9100AB	SOLEX DOOR CLOSER NO:86 SOLEX CYLINDRICAL KNOB NO:9100AB	34 17	SOLEX-O60SS SOLEX-O70SS	SOLEX EURO CYLINDER ROUND SOLEX EURO CYLINDER ROUND	29 29
SOLEX-9100AD	SOLEX CYLINDRICAL KNOB NO:9100AD	17	SOLEX-OE60SS	SOLEX EURO CYLINDER ROUND/COMPUTER KEYS	30
SOLEX-9100SS	SOLEX CYLINDRICAL KNOB NO:9100SS	17	SOLEX-OE70SS	SOLEX EURO CYLINDER ROUND/COMPUTER KEYS	30
SOLEX-9220AB	SOLEX CYLINDRICAL KNOB NO:9220AB	17	SOLEX-RSL	SOLEX ROLLER SHUTTER LOCK	32
SOLEX-9220AC	SOLEX CYLINDRICAL KNOB NO:9220AC	17	SOLEX-SDB:L	SOLEX STAINLESS STEEL SQUARE DOOR BOLT	35
SOLEX-9220SS	SOLEX CYLINDRICAL KNOB NO:9220SS	17	SOLEX-SDB:M	SOLEX STAINLESS STEEL SQUARE DOOR BOLT	35
SOLEX-9500AB	SOLEX CYLINDRICAL KNOB NO:9500AB	16	SOLEX-SDB:OC	SOLEX STAINLESS STEEL SQUARE DOOR BOLT	35
SOLEX-9500AC SOLEX-9500SS	SOLEX CYLINDRICAL KNOB NO:9500AC SOLEX CYLINDRICAL KNOB NO:9500SS	16 16	SOLEX-SDB:S SOLEX-SL110-20	SOLEX STAINLESS STEEL SQUARE DOOR BOLT SOLEX BRASS PADLOCK , SL-110	35 11
SOLEX-9850AB	SOLEX CYLINDRICAL KNOB NO:950033	17	SOLEX-SL110-25	SOLEX BRASS PADLOCK , SL-110	11
SOLEX-9850AC	SOLEX CYLINDRICAL KNOB NO:9850AC	17	SOLEX-SL110-30	SOLEX BRASS PADLOCK , SL-110	11
SOLEX-9850SS	SOLEX CYLINDRICAL KNOB NO:9850SS	17	SOLEX-SL110-40	SOLEX BRASS PADLOCK , SL-110	11
SOLEX-BAR69	SOLEX PADLOCK BAR 69	13	SOLEX-SL50	SOLEX DOOR CLIPS NO.SL-50	31
SOLEX-BAR88	SOLEX PADLOCK BAR 88	13	SOLEX-SS40	SOLEX SUS 304 MARINE PADLOCK 40MM	8
SOLEX-CL	SOLEX CONTAINER LOCK	12	SOLEX-SS40L	SOLEX SUS 304 MARINE PADLOCK	8
SOLEX-CN62/78	SOLEX PADLOCK 62/78 SS	8	SOLEX-SS50	SOLEX SUS 304 MARINE PADLOCK 50MM	8
SOLEX-CU62/75 SOLEX-CU67/84	SOLEX PADLOCK 62/75 SS SOLEX PADLOCK 67/84 SS	8 8	SOLEX-SS50L SOLEX-T60/BKSS	SOLEX SUS 304 MARINE PADLOCK SOLEX EURO CYLINDER THUMBTURN/BATHROOM	8 31
SOLEX-D60SS	SOLEX FADLOCK 07/84-33	29	SOLEX-T60SS	SOLEX EURO CYLINDER THUMBTURN	29
SOLEX-D70SS	SOLEX EURO CYLINDER DOUBLE	29	SOLEX-T70SS	SOLEX EURO CYLINDER THUMBTURN	29
SOLEX-DB:10"SS	SOLEX STAINLESS STEEL DOOR BOLT	35	SOLEX-TE60SS	SOLEX EURO CYLINDER THUMBTURN/COMPUTER KEYS	30
SOLEX-DB:4"SS	SOLEX STAINLESS STEEL DOOR BOLT	35	SOLEX-TE70SS	SOLEX EURO CYLINDER THUMBTURN/COMPUTER KEYS	30
SOLEX-DB:6"SS	SOLEX STAINLESS STEEL DOOR BOLT	35	SOLEX-TL	SOLEX TRELLER LOCK	12



Due to manufacturing and design improvements that may occur, specifications are subject to change without notice. www.suriwong.com.my

36





AVAILABLE AT YOUR NEAREST DISTRIBUTOR